35,9 mm

Nominal Diameter

6/9/12/16/25



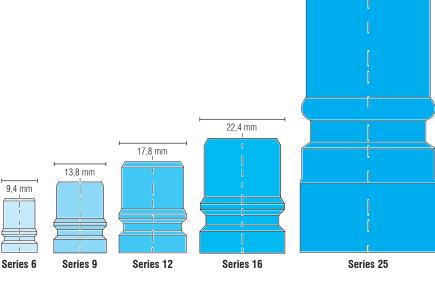


Illustration scale 1:1



TECHNICAL DESCRIPTION

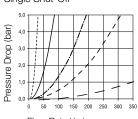
Coupling series especially developed for connecting coolant lines on injection moulds.

Fully interchangeable with other brands with same plug profiles.

All dimensions and tolerances are made according to original specs.

CHART

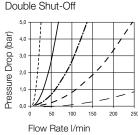




Series 25 Series 16 Series 12 Kv=6,12 Series 9 Kv=2,59 Series 6 Kv=0,83

Flow Rate I/min

Double Shut-Off



Series 25 Kv= 26 Series 16 _Kv=8,99 _ Series 12 Kv=4,34 Series 9 Series 6 Kv=0,76

MATERIAL

Coupling

Body Brass, Nickel Plated Locking Balls **AISI 420** Spring **AISI 301** Seal FKM

Series 6/9/12 **Series 16/25** Plug Plug Profile Brass, Nickel Plated Steel, Zinc Plated Brass, Nickel Plated Back Body Brass, Nickel Plated Brass Brass Valve **AISI 301 AISI 301** Spring Seal FKM FKM

WORKING PRESSURE

15 bar, maximum static working pressure with safety factor of 4 to 1.

WORKING TEMPERATURE

Water -15°C up to +140°C